




Grand Automatic Revolving Door



3-Wing, Triangle-Showcase Grand Revolving Door




4-Wing, Square-Showcase Grand Revolving Door



3 or 4-Wing, Flat-Showcase Grand Revolving Door

IETAXDOOR®



Bookfold Mechanism

Night Shield

R



"When passage traffic is so high for standard doors to handle, Metaxdoor GRA automatic revolving doors are used. Along with virtually unlimited passage capacity it does not compensate the advantages of standard revolving doors."

METAXDOOR GRA is designed distinctively for entrances with high pedestrian traffic.

METAXDOOR GRA series give you the opportunity to have a wide passage on high traffic along with aesthetic and distinguished look.

You get high and reliable performance, maximum isolation, smooth entrance and even create special ornamental differences.



"You Dream, We Make"

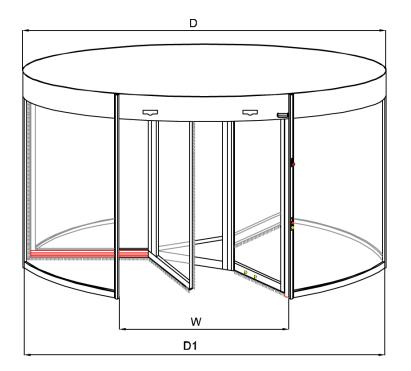
D	D1	D2	W/3	W/4	G	К
3600	3566	3506	1690	2440	2100-2400	250-1000
3800	3766	3706	1730	2540	2100-2400	250-1000
4000	3966	3906	1830	2680	2100-2400	250-1000
4200	4166	4106	1930	2820	2100-2400	250-1000
4400	4366	4306	2030	3960	2100-2400	250-1000
4600	4566	4506	2130	3100	2100-2400	250-1000
4800	4766	4706	2230	3240	2100-2400	250-1000
5000	4966	4906	2330	3380	2100-2400	250-1000
5200	5166	5106	2430	3520	2100-2400	250-1000
5400	5366	5306	2530	3660	2100-2400	250-1000
5600	5566	5506	2630	3800	2100-2400	250-1000

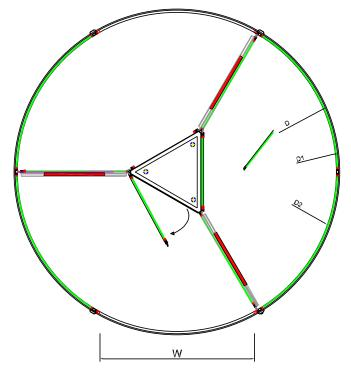
* Dimensions are in milimeters.

** Dimensions are for reference and are subject to change upon static requirements.

***Special dimensions are available upon request.

**** Dimensions are for information purposes only and are subject to change upon static requirements.





- D: Outer Canopy Diameter
- D1: Outer Ground Diameter
- D2: Inner Diameter
- W: Passage Width
- G: Passage Height
- K: Canopy Height

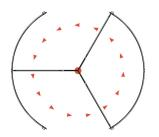
GRA AUTOMATIC REVOLVING DOOR SHOWCASE

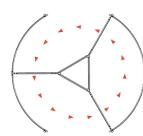
3-WING-FLAT SHOWCASE

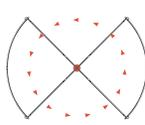
3-WING-TRIANGLE

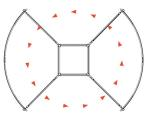
4-WING-FLAT SHOWCSE

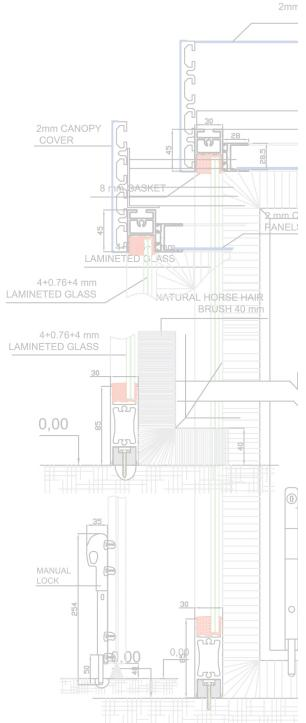
4-WING-SQUARE











	Technical Specifications		
Supply	220 V AC / 50-60 Hz		
Motor	RevoMASTER AC Motor		
Ambient Temperature	-20 °C - +55 °C		
Fixed Curved Glasses	Standard 4 + 4 Laminated Glasses		
Side Wall Cladding		Optional	
Wing Glasses	Standard 8 mm Tempered Glasses		
Door Handles	Vertical or Horizontal Stainless Steel Door Handles		
Showcase	Triangle, Flat or Square Showcase		
Speed Control	Standard		
Disabled Passage System	Standard		
Lighting	Energy Saving Halogen Spot		
Locking	Electromagnetic Motor Lock		
Hand Edge Safety	Standard		
Heel Safety	Standard	·	
Extra Safety Package		Optional	
Anodized Finish	Standard		
Electrostatic Powder Coating	Standard		
Stainless Steel Cladding		Optional	
Floor Mat		Optional	
Floor Ring		Optional	
Waterproof Ceiling		Optional	
Night Shield		Optional	
Espagnolette Lock		Optional	
Breakout Mechanism		Optional	
Push&Go System	Standard		
Microwave Radar	Standard		
Summer Mode	Standard		
Underground Mechanism		Optional	
Continuous Slow Mode	Standard		
Night Mode	Standard		
Circular Air Curtain		Optional	

* Contact for special requests upon project basis.

** Some specifications are not available for static requirements.

*** Bookfold mechanism is not available for underground mechanism.

**** Contact for detailed information.



Hardware Specifications

Activation

Metaxdoor revolving doors provide users with a wide range of activation alternatives.

Various activation options such as radar, code panel, card reader, touchless sensor switch, elbow button, fingerprint reader, remote control, etc. are manufactured to work compatible with the system. These options provide you with an entrance control free of problems.

Disabled Passage

Disabled passage system consists of a button and the systems connected to this button. When the system is activated, rotation speed of the wings decreases so that an easier and smoother access can sensors can be installed inside be provided for disabled or old people.

This system can be applied on the fixed wings as a standard feature and it also can be applied according to the buildings' architectural design optionally. Also break-out system which is called bookfold mechanism can be applied to the door on demand.

Safety Package

Metaxdoor revolving door systems provide you with complete protection aganist any and all incidents by the flawless safety system they possess.

With the vertical safety edges placed on the rotating direction of the moving wings and the vertical scanner sensors which are placed on the canopy and positioned as the rotation direction of the wings; any kind of jam between the wings and the fixed frames are out of question.

Inside the door there are horizontal safety edges placed under the wings to the rotation direction. These safety edges stop the door with the slightest contact and prevent people inside the door from getting harmed. The curtain safety the door depending upon project requirements. These systems are positioned on top of the wings, on the rotation direction and scan area of wings' movement. These sensors stop the door if any object is on the wings' way before the object makes contact with the wing.

Glasses

As standard; 4+4mm curved laminated glasses are used on fixed frames and 8 mm tempered glasses are used on the moving wings. 5+5 mm curved laminated and 10 mm tempered glasses can also be used upon demand. Providing these qualities and dimensions; any kind of color and colored reflected glasses can be used as options on the system. Glasses are protected from outside effects by glass seals.

Mechanism

Metaxdoor revolving door systems' canopies are manufactured as modular; from only aluminium alloy and without any kind of welding.

Motor and controller units are designed speacially for revolving door systems, within our research and developement facilities and in cooperation with top European companies. These systems are manufactured to far exceed your expectations.

Emergency System

Metaxdoor revolving doors have an emergency stop system. It consists of a button and system connected to this button. In case of an emergency when this button is pushed the door stops immediately. Automatic versions can be used as manual with this system. In some cases, this is a preffered system as it provides the user with the flexibility of using the door both automatic and manual.

Wings

A harmony is created by the unique designed frame profiles and natural horse hair brushes surrounding the frame in the wings of Metaxdoor revolving door systems. With this harmony; air, dust and noise insulation is maximized. The unique design used in the profiles provides Metaxdoor revolving door systems with toughness along with an extremely chic look.

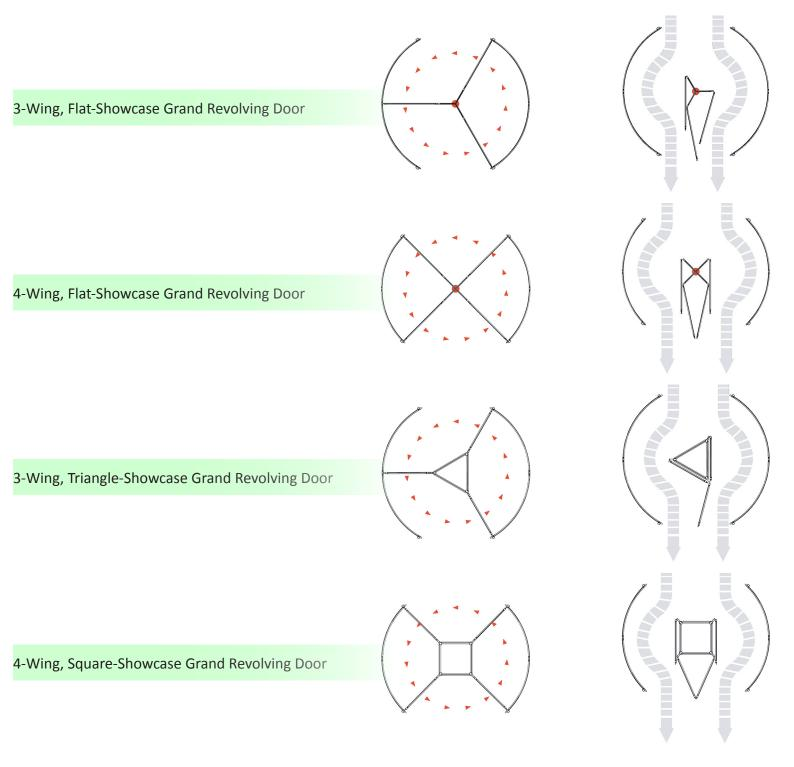








Bookfold Mechanism Execution Pattern



Bookfold Mechanism (break-out)

Bookfold mechanism can be applied to automatic revolving doors. This system which can be applied to both 3 or 4 wing versions makes the wings to book fold in case enough power is applied to the wing. This system, also known as breakout system, is activated by pushing the door wings hard in case of an emergency. The wings folding around the central shaft, leaves a clear and empty passage to outside. Bookfold mechanism works as described on the right; When the mechanism is activated and the wings bookfold around the shaft, sensors on the wing axle sense the movement; once this movement is sensed the motor stops immediately and the rotation halts. Door continues its normal moevement when the wings are retrieved to the original position.

This system provides rapid evacuation of the building. Besides, this can also be used in day time upon demand to enable manual usage of the door. This is a function preferred especially in shopping malls, hospitals, etc.











HTM METAXDOOR GmbH Bredeneyer Str. 2b 45133 Essen

Tel : 0201 4517-322 Fax: 0201 4517-323 www.metaxdoor.de info@metaxdoor.de



Ver.01.07.13.GRA.EN.UK.05