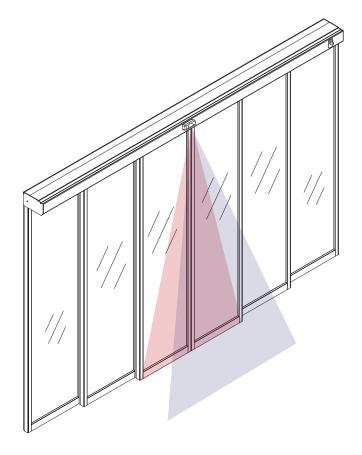
# TECHNICAL SPECIFICATIONS



# HM30/TLS Heavy Automatic Telescopic Sliding Doors

Ver.01.01.18.TLS. UKK.1.ENG "METAXDOOR Heavy automatic telescopic sliding door system is the ideal system that presents compact solutions for wide entrances."



#### **HTM METAXDOOR GmbH**

Bredeneyer Str. 2b 45133 Essen Tel : 0201 4517-322 Fax: 0201 4517-323

www.metaxdoor.de



Ver.01.01.18.TLS.UKK.1.ENG



## **Heavy Automatic Telescopic Sliding Doors**

**METAXDOOR** HM30/TLS provides you with opening options of single or double directions; sliding towards the wall or onto itself.

Telescopic doors mostly offer ideal solutions for application areas with corridor-type restricted

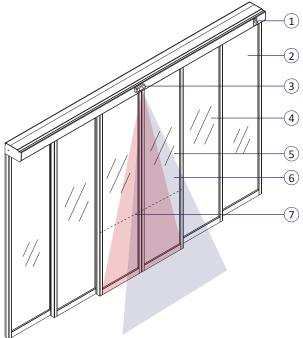
**Technical Specifications** Motor 24 V DC Dunker Controller **COMBO** Max. Motor Power/Ava. 240/100 W Volatge/Max. Current AC 220 V 50/60 Hz / 1.9 A -20 °C - +55 °C **Ambient Temperature** Carriage System 3-wheel rollers Gear Material Powder metallurgy Reinforced belt Transmission Microprocessor Control System Adjustable Function 14 **Protection System** Stepped current protection Opening Speed 10 - 1500 mm / sec Hold Open Time 1 - 60 / sec Single Leaf Double Leaf 140 kg 2 x 90 kg Capacity Manual Opening Power 2.5 - 4 kg3 - 5 kg Optimum Distance (mm) 600 - 5000 500 - 6500 Maximum Distance (mm) 1200 6500 Anodized Cladding Standard **Electrostatic Powder Coating** Standard **Emergency Mode** Satndard

sizes by sliding four leaves towards single and double directions.

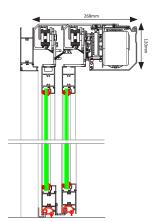
METAXDOOR HM30/TLS sliding door operates quickly and silently. When you need a wide opening, HM30/TLS is the right solutions that you can use very securely with functional radars and control devices.

### HM30/TLS Options:

Optional Features	Stainless-Steel Cladding Electronic Lock Protection Sensor Ups Remote Control Touchless Sensor Touch Panel Elbow Button Fingerprint Reader Password Access Control Card Reader Access Face Recognition System ETC. Activation Systems



- 1. Mode Selector; used for changing operation modes.
- 2. Fixed Frame; fixed frames made of aluminium profiles and glass as standard, different material options available
- 3. Radar; gives signal to open the door when it detects movement.
- 4. Moving Leaf; door leaves made of aluminium profiles and glass as standard, different material options available
- 5. Moving Leaf; door leaves made of aluminium profiles and glass as standard, different material options available
- 6. Detection Area; can be adjusted by lens angle of the radar.
- 7. Safety Photocell; used to prevent people from getting hit by leaves.





2 Moving Leaves 2 Moving 1 Fixed Leaves

4 Moving 2 Fixed Leaves



BREDENEYER STR. 2B 45133 ESSEN

TEL: 0201 4517-322 FAX: 0201 4517-323

WWW.METAXDOOR.DE

